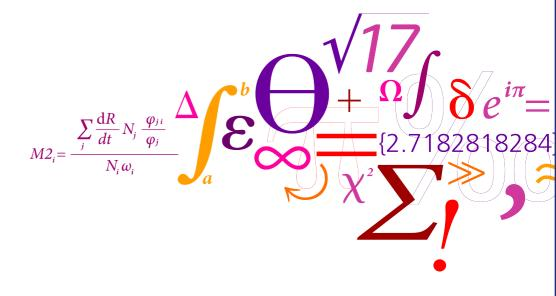
# State-space Stock Assessment as simple alternative to (semi) deterministic approaches and full parametric stochastic models

Anders Nielsen & Casper W. Berg an@aqua.dtu.dk

> **DTU Aqua** National Institute of Aquatic Resources



## Problems we wish to solve

- Deterministic approaches
  - Catch at age assumed known without error
  - Procedures not models
  - Convergence of a deterministic procedure
  - Ad-hoc adjustments
- Full parametric statistical models
  - Parametric F-structure (e.g. multiplicative)
  - Trade off between flexible with (too) many parameters and rigid with tractable number of parameters
  - Number of parameters increase with every new year of data added

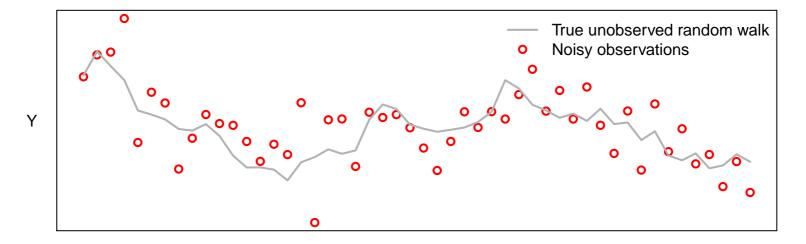
#### **State-space assessment models**

- This model class<sup>a</sup> is used in most other quantitative fields
- It is a very useful extension to full parametric statistical models.
- Introduced for stock assessment by Gudmundsson (1987,1994) and Fryer (2001)
- The reason state-space models have not been more frequently used in stock assessment is that software to handle these models has not been available
- Can give very flexible models with low number of model parameters
- For instance we can include things like:

 $F_{3,y}$  is a random walk with yearly variance  $\sigma^2$ 

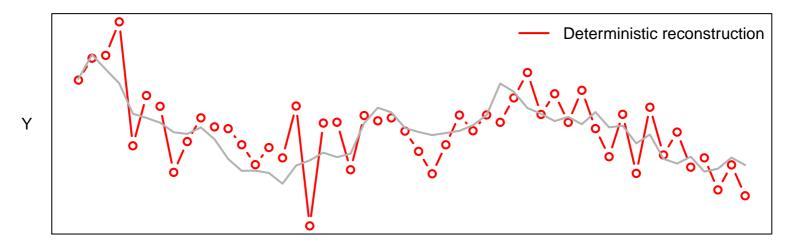
<sup>&</sup>lt;sup>a</sup>a.k.a. random effects models, mixed models, latent variable models, hierarchical models, ...

#### Illustration of the three types of models



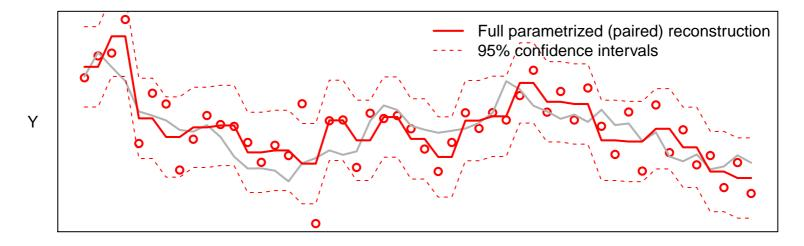
- Consider this example:
  - The true underlying F (here grey) follows a random walk with variance  $\sigma_F^2$
  - But we only observe Y (here red circles) which is F+'noise' with variance  $\sigma_Y^2$

#### **Deterministic model estimates**



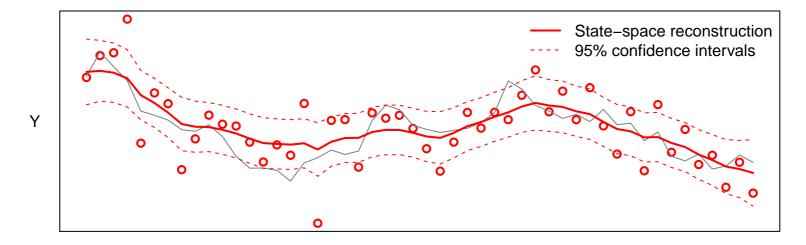
- If we assume no observation error the estimate of F is Y
- Too fluctuating
- No quantification of uncertainties

## Fully parametrized statistical model estimates



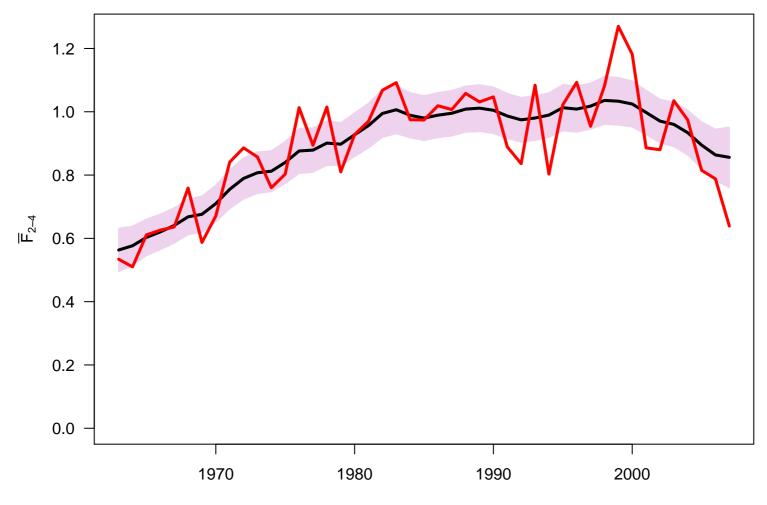
- To use a fully parametrized statistical model we first had to group the observations (here pairs, but choice is arbitrary)
- The reconstructed track appear OK
- The model contain 26 model parameters
- Uncertainties are estimated but the confidence interval seems too wide

#### **State-space model estimates**

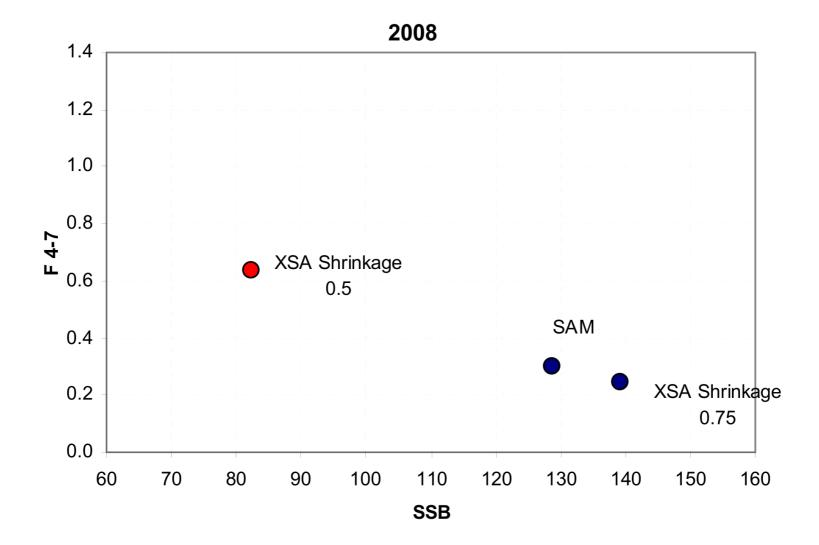


- Consider F as unobserved random variable
  - Estimate model parameters ( $\sigma_{\eta}$  and  $\sigma_{\varepsilon}$ ) in marginal distribution  $\int p(F, Y) dF$
  - Predict F via distribution of F|Y
- Closer reconstruction
- No artificial assumptions
- Two model parameters
- Correct coverage of the confidence interval
- Naturally this is just a simulated example, but ...

#### **Example:** $\overline{F}_{2-4}$ for North Sea Cod



#### Avoiding ad-hoc choices — Eastern Baltic Cod



• Using the State-space Assessment Model (SAM) gives us an objective criteria

#### Model

**States** are the random variables that we don't observe  $(N_{a,y}, F_{a,y})$ 

$$\begin{pmatrix} \log(N_y) \\ \log(F_y) \end{pmatrix} = T \begin{pmatrix} \log(N_{y-1}) \\ \log(F_{y-1}) \end{pmatrix} + \eta_y$$

**Observations** are the random variables that we do observe  $(C_{a,y}, I_{a,y}^{(s)})$ 

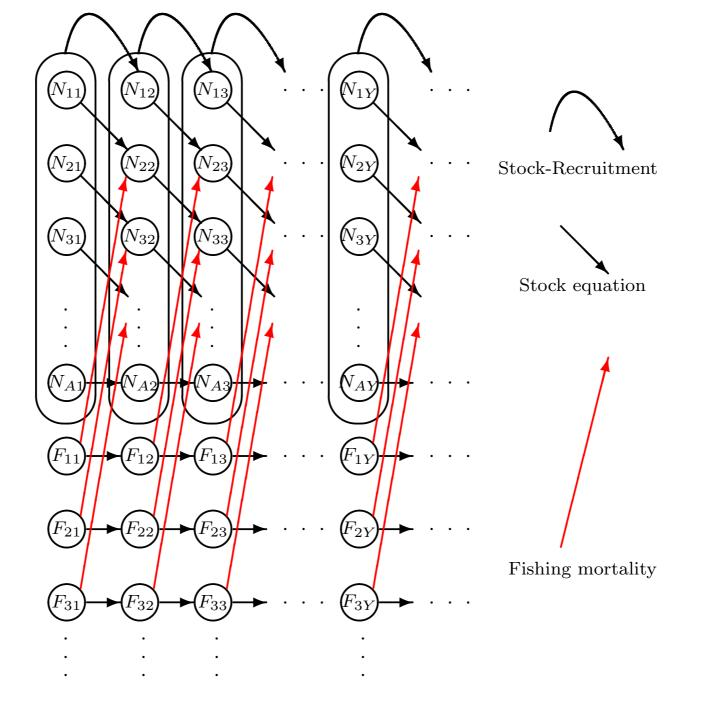
$$\begin{pmatrix} \log(C_y) \\ \log(I_y^{(s)}) \end{pmatrix} = O \begin{pmatrix} N_y \\ F_y \end{pmatrix} + \varepsilon_y$$

**Model and parameters** are what describes the distribution of states and observations through  $T, O, \eta_y$ , and  $\varepsilon_y$ .

Parameters: Survey catchabilities, S-R parameters, process and observation variances.

All model equation are as expected:

- Standard stock equation
- Standard stock recruitment (B-H, Ricker, or RW)
- Standard equations for total landings and survey indices



# **Numerical Methods**

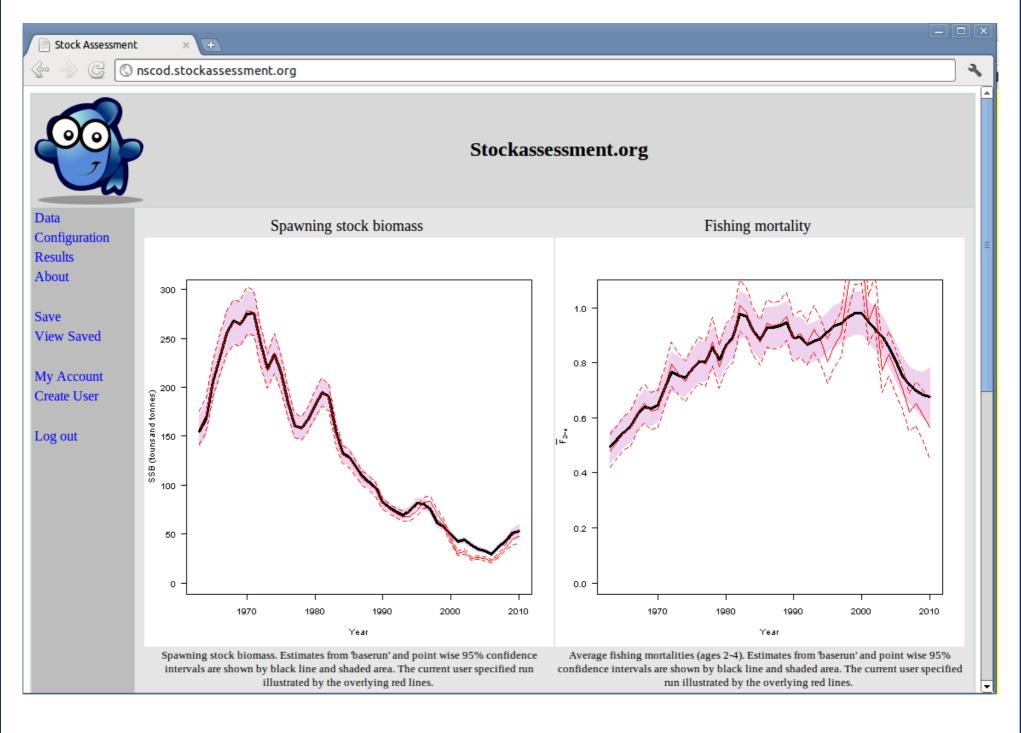
- Kalman Filter
- Extended Kalman Filter
- Unscented Kalman Filter
- Laplace approximation
- Sampling based methods

(Numerical methods are needed to calculate the marginal distribution)

Optimization is done using AD Model Builder

### Features of the State-space assessment model

- Statistical model
  - Maximum likelihood estimation of model parameters
  - Estimation of uncertainties are an integrated part of the model
  - Prediction is straight-forward
- Consistent treatment of all  $N_{a,y}$
- Allows selectivity to evolve
- Built-in (objective!) 'F-shrinkage' and 'tapered time weights'
- Nicely handles missing observations
- Room for additional features



# Web interface - Why?

- Scientific software is a way communicate ideas
- We want enable others to benefit from our work
- Peer review process is important
- Should be possible for all involved to:
  - see all details of the implementation
  - run it themselves
  - experiment with data
  - experiment with model assumptions
  - run the same version
- The interface makes it all one step easier

#### Status

- Primary model in ICES for:
  - Western Baltic Cod
  - Kattegat Cod
  - North Sea Cod
  - Skagerrak Sole
- Exploratory model in ICES for:
  - Eastern Baltic Cod
  - North Sea Sole
  - North Sea Herring
  - North Sea Haddock
  - Skagerrak Plaice
- Quick unsystematic tests for some other stocks:

Western Baltic herring, 3PS Cod, 4VWX Herring, Greenland Halibut SA2+3KLMNO, American Plaice, Namibian Hake, Georges Bank Yellowtail Flounder, Bothnian Sea Herring, ...

## Preliminary results for Namibian Hake

